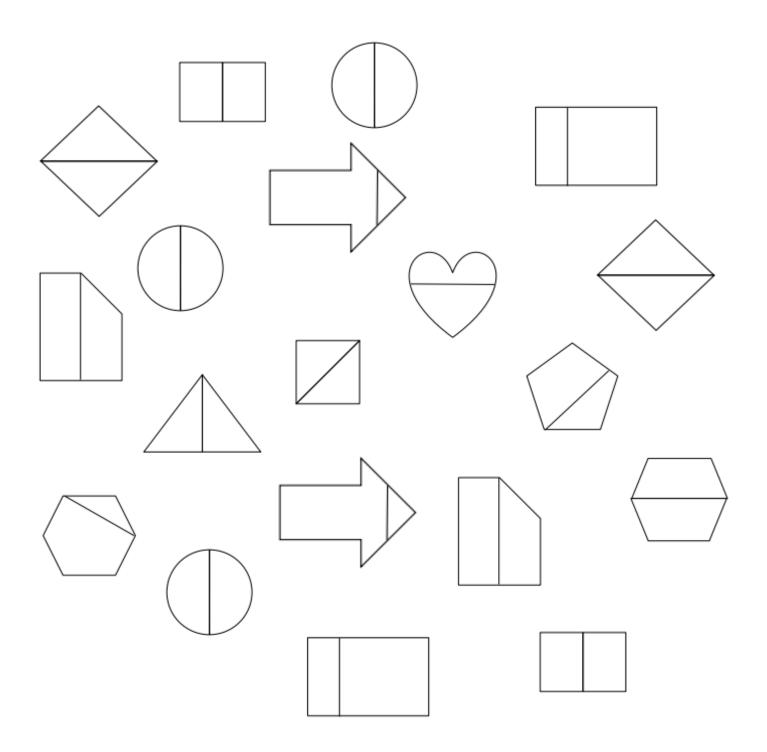
Grade 2 Fractions Worksheet



# dentify halves

Color half of each shape which shows two equal parts.





# Identify thirds

Circle the shapes that are divided into thirds (3 equal parts)







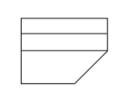




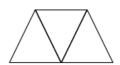

























#### Identify quarters

Circle the shapes that are divided into quarters (four equal parts).





### | Identify halves, thirds and quarters

Circle the correct answer for each shape.

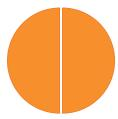
Halves / Thirds /	Halves / Thirds /	Halves / Thirds /
Quarters	Quarters	Quarters
Halves / Thirds /	Halves / Thirds /	Halves / Thirds /
Quarters	Quarters	Quarters
Halves / Thirds /	Halves / Thirds /	Halves / Thirds /
Quarters	Quarters	Quarters
Halves / Thirds /	Halves / Thirds /	Halves / Thirds /
Quarters	Quarters	Quarters



#### Identify halves, thirds and quarters


How is each shape divided? Draw lines to the correct


description.

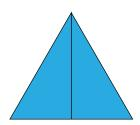








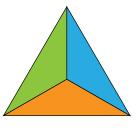


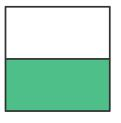


Halves

Thirds

Quarters















# Identify halves, thirds, quarters, sixths and eighths

Write "Halves", "Thirds", "Quarters", "Sixths" or "Eighths" under each shape.

